

aps.com

Your electricity bill

Bill date: September 14, 2011

Summary of what you owe

Equals	Total amount due	\$1,808.97
	Cost of electricity (with taxes and fees)	\$1,808.97
Plus	Your new charges (details on following pages)	
Equals	Your balance forward	\$0.00
Less	Payment made on Aug 17, thank you	-\$1,886.80
Amoun	t owing on your previous bill	\$1,886.80

Due date: September 27, 2011

Frank Chernek

Your account number: 030784285

For service at: 4 locations

Questions or Office Locations? Call 928-782-7151 or 1-800-253-9405, 24 hours a day Website: aps.com Para servicio en español llame al: 602-371-6861 (Phoenix) o 1-800-252-9410 (Otras areas)

Recycle your old fridge -- save \$100 and get a \$30 rebate

Did you know that your old refrigerator humming away in your garage or laundry room is likely costing you up to \$100 a year on your electric bills? Recycle your old refrigerator or freezer through the APS Refrigerator Recycling Program. APS picks up your unit free of charge, and you'll receive a \$30 rebate just for participating.

Call 877 514 6654 or go to aps.com/turnitin to schedule your appointment.

Page 1 of 7

See page 2 for more information.

aps

Your account number 030784285

Bill date

September 14, 2011

Mailing address or phone number change?

Check here and fill in the details on the back.

When paying in person, please bring the bottom portion of your bill.

Total amount due: \$ 1,808.97

Your optional contribution to SHARE:

\$

Total amount paid:

Due date:

Sep 27, 2011

FRANK CHERNEK PMB 225 2554 W 16 ST YUMA AZ 85364-4229



Things you need to know

Contacting APS

- E-mail us at aps@aps.com
- Call us at: 602-371-7171 (Phoenix) or 800-253-9405 (Other areas) 24 hours a day
- Para servicio en español llame al: 602-371-6861 (Phoenix) o 1-800-252-9410 (Otras areas)
- Hearing impaired:
 Dial 711 AZ Relay Service
- By mail: APS, Station 3200, PO Box 53933, Phoenix AZ 85072-3933
- Blue Stake Before you dig, call:
 811 or 800-782-5348 from anywhere within Arizona
- Electrical emergencies other than power outages, call: 602-258-5483 (Phoenix) or 800-253-9408 (Other areas)

Important billing and collection information

Make checks payable to APS and mail to: APS, PO Box 2906, Phoenix AZ 85062-2906

Credit and Collections:

602-371-7607 (Phoenix) or 1-800-253-9409 (Other areas)

All bills for utility services are due and payable no later than 15 days from the date of the bill. Any payments not received within this time-frame shall be considered delinquent and are subject to a late payment charge of 1.5% per month.

If your power is shut off for non-payment, you must pay all the delinquent amounts and a deposit or additional deposit before power is restored.

When you provide a check as payment, you authorize us either to use information from your check to make a one-time electronic funds transfer from your account or to process the payment as a check transaction. When we process your check electronically you will not receive your check back from your financial institution and funds may be withdrawn from your account on the same day we receive your payment.

Utility regulations and rates (Not an APS payment site)

Electricity regulations and rates are approved by:
Arizona Corporation Commission,
1200 W Washington, Phoenix AZ 85007
602-542-4251 (Phoenix) or 1-800-222-7000 (Other areas).
www.cc.state.az.us

Page 2 of 7

Sign up for SurePay Automatic Paymer	its!	
Frank Chernek	Phone ()
Optional SHARE Contribution to be added	d to my Month	nly Bill (\$1 to \$9) \$
My signature authorizes APS to electronically debit my bank account on the billing due date to pay the total amount due each month. Use the enclosed check payment to set up automatic payments. To terminate SurePay, I will contact APS. (Intended for mailed-in payments only. No counter checks.)		
Signature:		

Mailing address or phone number change			
First name, middle name, last name			
Address (number, street name)			
City	State	Zip + 4	
Home phone Business phone			
()	()		



Summary of charges by service address

Service number	Service address	Total electricity used (kWh)	Billed demand (kW)	Other charges and credits (\$)	Total charges (\$)
2480S01284	7829 S Alicia Ave P#2, Yuma	3374	0.0	\$0.00	\$576.67
7390S01281	7829 S Alicia Ave P#1, Yuma Frank Chernek	434	3.0	\$0.00	\$88.44
6886S70282	7839 S Alicia Ave Spc 2, Yuma Frank Chernek	2465	9.0	\$0.00	\$400.58
1216S20285	7839 S Alicia Ave Yuma Frank Chernek	4695	12.0	\$0.00	\$743.28
Total	Frank Chemek	10968	12.0	\$0.00	\$1,808.97



Your electricity bill September 14, 2011 Frank Chernek

Your account number 030784285

New charges for 7829 S Alicia Ave P#2

Your service plan: Standard Rate Service number: 2480S01284

Charges for electricity services

Cost of electricity you used

Basic service charge	\$1.89
Delivery service charge	\$125.18
Environmental benefits surcharge	\$13.22
Federal environmental improvement surcharge	\$0.54
System benefits charge	\$7.09
Power supply adjustment*	-\$19.09
Metering*	\$2.70
Meter reading*	\$1.86
Billing*	\$2.10
Generation of electricity*	\$366.94
Federal transmission and ancillary services*	\$17.54
Federal transmission cost adjustment*	\$14.21
Cost of electricity you used	\$534.18

Taxes and fees

Regulatory assessment	\$1.26
State sales tax	\$35.34
County sales tax	\$5.89
City sales tax	\$0.00
Franchise fee	\$0.00
Cost of electricity with taxes and fees	\$576.67

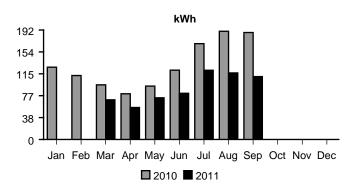
Total charges for electricity services \$576.67

Meter number: W41087 Meter reading cycle: 09

Amount of electricity you used

Total electricity you used, in kWh	3374
Meter reading on Aug 10	32046
Meter reading on Sep 9	35420

Average daily electricity use per month



			This month
	This month	Last month	last year
Billing days	30	29	02
Average outdoor temperature	95°	94°	93°
Your total use in kWh	3374	3448	380
Your average daily cost	\$19.22	\$20.35	\$33.54

^{*} These services are currently provided by APS but may be provided by a competitive supplier.

New charges for 7829 S Alicia Ave P#1

Your service plan: E-32 XS/S Service number: 7390S01281

DBA: Frank Chernek

Charges for electricity services

Cost of electricity you used

Basic service charge	\$3.78
Delivery service charge	\$17.73
Demand charge - delivery	\$0.00
Environmental benefits surcharge	\$5.58
Federal environmental improvement surcharge	\$0.07
System benefits charge	\$0.91
Power supply adjustment*	-\$2.46
Metering*	\$12.09
Meter reading*	\$2.04
Billing*	\$2.25
Generation of electricity*	\$37.07
Federal transmission and ancillary services*	\$1.84
Federal transmission cost adjustment*	\$1.07
Cost of electricity you used	\$81.97

Taxes and fees

Regulatory assessment	\$0.15
State sales tax	\$5.42
County sales tax	\$0.90
City sales tax	\$0.00
Franchise fee	\$0.00
Cost of electricity with taxes and fees	\$88.44

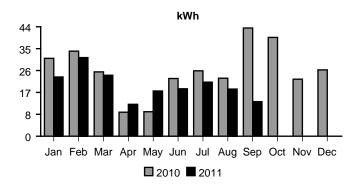
Total charges for electricity services \$88.44

Meter number: W51009 Meter reading cycle: 09

Amount of electricity you used

Meter reading on Sep 9	9193
Meter reading on Aug 10	8759
Total electricity you used, in kWh	434
Demand meter reading	2.56
Your billed demand in kW	3.0

Average daily electricity use per month



			This month
	This month	Last month	last year
Billing days	30	29	29
Average outdoor temperature	95°	94°	93°
Your total use in kWh	434	567	1291
Your billed demand in kW	3.0	2.0	6.0
Your average daily cost	\$2.94	\$3.72	\$7.48

^{*} These services are currently provided by APS but may be provided by a competitive supplier.



Your electricity bill September 14, 2011 Frank Chernek

Your account number 030784285

New charges for 7839 S Alicia Ave Spc 2

Your service plan: E-32 XS/S Service number: 6886S70282

DBA: Frank Chernek

Charges for electricity services

Cost of electricity you used

Basic service charge	\$3.78
Delivery service charge	\$100.72
Demand charge - delivery	\$0.00
Environmental benefits surcharge	\$31.68
Federal environmental improvement surcharge	\$0.39
System benefits charge	\$5.18
Power supply adjustment*	-\$13.94
Metering*	\$12.09
Meter reading*	\$2.04
Billing*	\$2.25
Generation of electricity*	\$210.54
Federal transmission and ancillary services*	\$10.45
Federal transmission cost adjustment*	\$6.07
Cost of electricity you used	\$371.25

Taxes and fees

Regulatory assessment	\$0.69
State sales tax	\$24.55
County sales tax	\$4.09
City sales tax	\$0.00
Franchise fee	\$0.00
Cost of electricity with taxes and fees	\$400.58

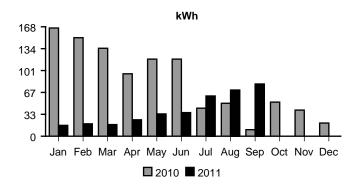
Total charges for electricity services \$400.58

Meter number: W51020 Meter reading cycle: 09

Amount of electricity you used

Meter reading on Sep 9	15014
Meter reading on Aug 10	12549
Total electricity you used, in kWh	2465
Demand meter reading	9.07
Your billed demand in kW	9.0

Average daily electricity use per month



			This month
	This month	Last month	last year
Billing days	30	29	29
Average outdoor temperature	95°	94°	93°
Your total use in kWh	2465	2111	338
Your billed demand in kW	9.0	9.0	8.0
Your average daily cost	\$13.35	\$11.91	\$2.49

^{*} These services are currently provided by APS but may be provided by a competitive supplier.

New charges for 7839 S Alicia Ave

Your service plan: E-32 XS/S Service number: 1216S20285

DBA: Frank Chernek

Charges for electricity services

Cost of electricity you used

Basic service charge	\$3.78
Delivery service charge	\$191.84
Demand charge - delivery	\$0.00
Environmental benefits surcharge	\$60.33
Federal environmental improvement surcharge	\$0.75
System benefits charge	\$9.86
Power supply adjustment*	-\$26.56
Metering*	\$12.09
Meter reading*	\$2.04
Billing*	\$2.25
Generation of electricity*	\$401.00
Federal transmission and ancillary services*	\$19.91
Federal transmission cost adjustment*	\$11.57
Cost of electricity you used	\$688.86

Taxes and fees

Regulatory assessment	\$1.28
State sales tax	\$45.55
County sales tax	\$7.59
City sales tax	\$0.00
Franchise fee	\$0.00
Cost of electricity with taxes and fees	\$743.28

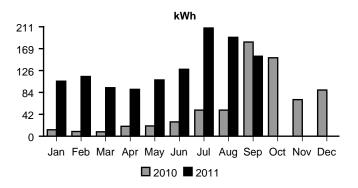
Total charges for electricity services \$743.28

Meter number: W51019 Meter reading cycle: 09

Amount of electricity you used

Meter reading on Sep 9	49205
Meter reading on Aug 10	44510
Total electricity you used, in kWh	4695
Demand meter reading	11.83
Your billed demand in kW	12.0

Average daily electricity use per month



			This month
	This month	Last month	last year
Billing days	30	29	29
Average outdoor temperature	95°	94°	93°
Your total use in kWh	4695	5602	5338
Your billed demand in kW	12.0	14.0	18.0
Your average daily cost	\$24.77	\$29.06	\$27.89

^{*} These services are currently provided by APS but may be provided by a competitive supplier.