

Your electricity bill

Bill date: February 15, 2012

Summary of what you owe

Amoun	t owing on your previous bill	\$1,036.12
Less	Payment made on Jan 24, thank you	-\$1,036.12
Equals	Your balance forward	\$0.00
Plus	Your new charges (details on following pages)	
	Cost of electricity (with taxes and fees)	\$915.34
Equals	Total amount due	\$915.34
	Due date: February 28, 2012	



Your account number: 030784285

For service at: 4 locations

Questions or Office Locations?

Call 1-800-253-9405, 24 hours a day Website: aps.com Para servicio en español llame al: 1-800-252-9410 (Otras areas)

BE ON TIME WITH SUREPAY

Take the worry out of paying your electric bill on time. Sign up for SurePay, our automatic payment program. You'll always be on time and you'll even save some time. Just complete the enclosed form on page 2 of your bill and mail it in with your payment. Visit **aps.com/SurePay** to learn more.

Page 1 of 7	See page 2 for more information.		When paying in person, please bring the bottom portion of your bill.		
Q aps	Your account number 030784285	Bill date February 15, 2012	Total amount due:	\$	915.34
•	Mailing address or phone	number change?			
	Check here and fill in the details of	on the back.	Your optional contribution to SHARE:	\$	
			Total amount paid:	\$	
PM	ANK CHERNEK B 225 4 W 16 ST		Due date:	Fe	eb 28, 2012

PMB 225 2554 W 16 ST YUMA AZ 85364-4229

09 R 1 94



News from APS

SIGN UP THE HASSLE-FREE WAY

Enroll in SurePay, our free automatic payment program. Your APS payment will always be on time and you'll save time. Plus you'll enjoy:

- **Convenience** Your bill is paid automatically each month, even while you're away.
- Security No more checks to write and mail, or leave in an unsecured mailbox.
- Control We'll send you a monthly statement or e-mail to confirm your payment and the exact date it will be deducted from your bank account.

Things you need to know

Contacting APS

- E-mail us at aps@aps.com
- Call us at:
- 602-371-7171 (Phoenix) or 800-253-9405 (Other areas) 24 hours a day
- Para servicio en español llame al:
- 602-371-6861 (Phoenix) o 1-800-252-9410 (Otras areas) • Hearing impaired:
- Dial 711 AZ Relay Service • By mail: APS, Station 3200, PO Box 53933,
- By mail: APS, Station 3200, PO Box 53933, Phoenix AZ 85072-3933
- Blue Stake Before you dig, call:
- 811 or 800-782-5348 from anywhere within Arizona
 Electrical emergencies other than power outages, call: 602-258-5483 (Phoenix) or 800-253-9408 (Other areas)

Important billing and collection information

Make checks payable to APS and mail to: APS, PO Box 2906, Phoenix AZ 85062-2906 Credit and Collections:

602-371-7607 (Phoenix) or 1-800-253-9409 (Other areas)

All bills for utility services are due and payable no later than 15 days from the date of the bill. Any payments not received within this time-frame shall be considered delinquent and are subject to a late payment charge of 1.5% per month.

If your power is shut off for non-payment, you must pay all the delinquent amounts and a deposit or additional deposit before power is restored.

When you provide a check as payment, you authorize us either to use information from your check to make a one-time electronic funds transfer from your account or to process the payment as a check transaction. When we process your check electronically you will not receive your check back from your financial institution and funds may be withdrawn from your account on the same day we receive your payment.

Utility regulations and rates (Not an APS payment site)

Electricity regulations and rates are approved by: Arizona Corporation Commission, 1200 W Washington, Phoenix AZ 85007 602-542-4251 (Phoenix) or 1-800-222-7000 (Other areas). www.cc.state.az.us

Page 2 of 7

Sign up for SurePay Automatic Payments!

Frank Chernek	Phone ()
Optional SHARE Contribution to be addec	to my Monthly	v Bill (\$1 to \$9) \$
My signature authorizes APS to electronic		

billing due date to pay the total amount due each month. Use the enclosed check payment to set up automatic payments. To terminate SurePay, I will contact APS. (Intended for mailed-in payments only. No counter checks.)

Signature:

Mailing add	ress or	phone	number change	
Eirot nomo	middle	nomo	last nome	

FIISCHAI				
Address	(number, street name)			
City		State		Zip + 4
Home ph	none	Busines	s phone	
()	()	



Frank Chernek

Your account number 030784285

Summary of charges by service address

Service number	Service address	Total electricity used (kWh)	Billed demand (kW)	Other charges and credits (\$)	Total charges (\$)
2480S01284	7829 S Alicia Ave P#2, Yuma	2557	0.0	\$0.00	\$280.11
7390S01281	7829 S Alicia Ave P#1, Yuma Frank Chernek	396	2.0	\$0.00	\$75.43
6886S70282	7839 S Alicia Ave Spc 2, Yuma Frank Chernek	458	2.0	\$0.00	\$83.83
1216S20285	7839 S Alicia Ave Yuma				
Total	Frank Chernek	<u> </u>	11.0	\$0.00 \$0.00	\$475.97 \$915.34



Your electricity bill February 15, 2012 Frank Chernek

Your account number 030784285

New charges for 7829 S Alicia Ave P#2

Your service plan: Standard Rate Service number: 2480S01284

Charges for electricity services

Cost of electricity you used

Basic service charge	\$1.89
Delivery service charge	\$94.86
Environmental benefits surcharge	\$10.79
Federal environmental improvement surcharge	\$0.41
System benefits charge	\$5.37
Power supply adjustment*	-\$10.69
Metering*	\$2.70
Meter reading*	\$1.86
Billing*	\$2.10
Generation of electricity*	\$126.75
Federal transmission and ancillary services*	\$13.30
Federal transmission cost adjustment*	\$10.77
System benefits adjustment	-\$0.64
Cost of electricity you used	\$259.47

Taxes and fees

Regulatory assessment	\$0.61
State sales tax	\$17.17
County sales tax	\$2.86
City sales tax	\$0.00
Franchise fee	\$0.00
Cost of electricity with taxes and fees	\$280.11

Total charges for electricity services \$280.11

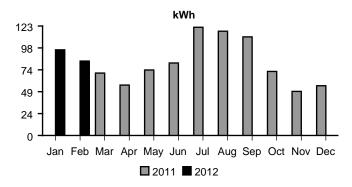
* These services are currently provided by APS but may be provided by a competitive supplier.

Meter number: W41087 Meter reading cycle: 09

Amount of electricity you used

Meter reading on Feb 9	46655
Meter reading on Jan 10	44098
Total electricity you used, in kWh	2557

Average daily electricity use per month



			This month
	This month	Last month	last year
Billing days	30	32	N/A
Average outdoor temperature	59°	57°	N/A
Your total use in kWh	2557	3133	N/A
Your average daily cost	\$9.33	\$10.49	N/A

Your account number 030784285

New charges for 7829 S Alicia Ave P#1

Your service plan: E-32 XS/S Service number: 7390S01281 DBA: Frank Chernek

Charges for electricity services

Cost of electricity you used

Basic service charge	\$3.78
Delivery service charge	\$16.15
Demand charge - delivery	\$0.00
Environmental benefits surcharge	\$4.88
Federal environmental improvement surcharge	\$0.06
System benefits charge	\$0.83
Power supply adjustment*	-\$1.66
Metering*	\$12.09
Meter reading*	\$2.04
Billing*	\$2.25
Generation of electricity*	\$26.93
Federal transmission and ancillary services*	\$1.68
Federal transmission cost adjustment*	\$0.98
System benefits adjustment	-\$0.10
Cost of electricity you used	\$69.91

Taxes and fees

Regulatory assessment	\$0.13
State sales tax	\$4.62
County sales tax	\$0.77
City sales tax	\$0.00
Franchise fee	\$0.00
Cost of electricity with taxes and fees	\$75.43
Franchise fee	\$0.00

Total charges for electricity services \$75.43

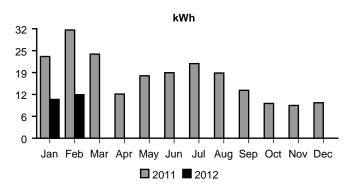
* These services are currently provided by APS but may be provided by a competitive supplier.

Meter number: W51009 Meter reading cycle: 09

Amount of electricity you used

Meter reading on Feb 9	10920
Meter reading on Jan 10	10524
Total electricity you used, in kWh	396
Demand meter reading	2.08
Your billed demand in kW	2.0

Average daily electricity use per month



			This month
	This month	Last month	last year
Billing days	30	32	30
Average outdoor temperature	59°	57°	59°
Your total use in kWh	396	379	972
Your billed demand in kW	2.0	3.0	4.0
Your average daily cost	\$2.51	\$2.31	\$5.02



Your electricity bill February 15, 2012 **Frank Chernek**

Your account number 030784285

New charges for 7839 S Alicia Ave Spc 2

Your service plan: E-32 XS/S Service number: 6886S70282 DBA: Frank Chernek

Charges for electricity services

Cost of electricity you used

Basic service charge	\$3.78
Delivery service charge	\$18.68
Demand charge - delivery	\$0.00
Environmental benefits surcharge	\$5.63
Federal environmental improvement surcharge	\$0.07
System benefits charge	\$0.96
Power supply adjustment*	-\$1.91
Metering*	\$12.09
Meter reading*	\$2.04
Billing*	\$2.25
Generation of electricity*	\$31.14
Federal transmission and ancillary services*	\$1.94
Federal transmission cost adjustment*	\$1.13
System benefits adjustment	-\$0.11
Cost of electricity you used	\$77.69

Taxes and fees

Regulatory assessment	\$0.14
State sales tax	\$5.14
County sales tax	\$0.86
City sales tax	\$0.00
Franchise fee	\$0.00
Cost of electricity with taxes and fees	\$83.83

Total charges for electricity services \$83.83

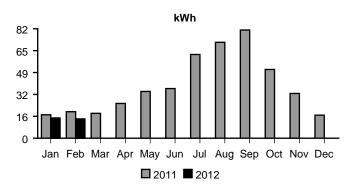
* These services are currently provided by APS but may be provided by a competitive supplier.

Meter number: W51020 Meter reading cycle: 09

Amount of electricity you used

Meter reading on Feb 9	19148
Meter reading on Jan 10	18690
Total electricity you used, in kWh	458
Demand meter reading	2.44
Your billed demand in kW	2.0

Average daily electricity use per month



			This month
	This month	Last month	last year
Billing days	30	32	30
Average outdoor temperature	59°	57°	59°
Your total use in kWh	458	512	621
Your billed demand in kW	2.0	4.0	4.0
Your average daily cost	\$2.79	\$2.86	\$3.47

Your account number 030784285

New charges for 7839 S Alicia Ave

Your service plan: E-32 XS/S Service number: 1216S20285 DBA: Frank Chernek

Charges for electricity services

Cost of electricity you used

Basic service charge	\$3.78
Delivery service charge	\$136.65
Demand charge - delivery	\$0.00
Environmental benefits surcharge	\$41.23
Federal environmental improvement surcharge	\$0.54
System benefits charge	\$7.04
Power supply adjustment*	-\$14.00
Metering*	\$12.09
Meter reading*	\$2.04
Billing*	\$2.25
Generation of electricity*	\$227.87
Federal transmission and ancillary services*	\$14.21
Federal transmission cost adjustment*	\$8.26
System benefits adjustment	-\$0.84
Cost of electricity you used	\$441.12

Taxes and fees

Regulatory assessment	\$0.82
State sales tax	\$29.17
County sales tax	\$4.86
City sales tax	\$0.00
Franchise fee	\$0.00
Cost of electricity with taxes and fees	\$475.97

Total charges for electricity services \$475.97

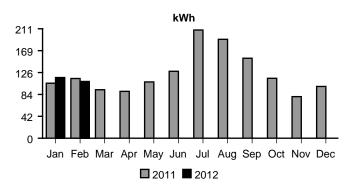
* These services are currently provided by APS but may be provided by a competitive supplier.

Meter number: W51019 Meter reading cycle: 09

Amount of electricity you used

Meter reading on Feb 9	65596
Meter reading on Jan 10	62245
Total electricity you used, in kWh	3351
Demand meter reading	11.15
Your billed demand in kW	11.0

Average daily electricity use per month



			This month
	This month	Last month	last year
Billing days	30	32	30
Average outdoor temperature	59°	57°	59°
Your total use in kWh	3351	3817	3524
Your billed demand in kW	11.0	14.0	12.0
Your average daily cost	\$15.86	\$16.70	\$16.32