

aps.com

# Your electricity bill

Bill date: September 14, 2012

## Summary of what you owe

Equals	Total amount due	\$2,050.45
	Cost of electricity (with taxes and fees)	\$2,050.45
Plus	Your new charges (details on following pages)	
Equals	Your balance forward	\$0.00
Less	Payment made on Aug 23, thank you	-\$2,035.77
Amount owing on your previous bill		\$2,035.77

Due date: September 27, 2012

#### **Frank Chernek**

Your account number: 030784285

For service at: 4 locations

Questions or Office Locations? Call 1-800-253-9405, 24 hours a day

Website: aps.com

Para servicio en español llame al: 1-800-252-9410 (Otras areas)

#### **BE ON TIME WITH SUREPAY**

Take the worry out of paying your electric bill on time. Sign up for SurePay, our automatic payment program. You'll always be on time and you'll even save some time. Just complete the enclosed form on page 2 of your bill and mail it in with your payment. Visit aps.com/SurePay to learn more.

Page	1	of	7

See page 2 for more information.

aps

Your account number 030784285

Bill date

September 14, 2012

Check here and fill in the details on the back.

When paying in person, please bring the bottom portion of your bill.

Total amount due: \$ 2,050.45

Your optional contribution to SHARE:

\$\_\_\_\_\_

Total amount paid:

\_

Due date:

Sep 27, 2012

FRANK CHERNEK PMB 225 2554 W 16 ST YUMA AZ 85364-4229



### **News from APS**

#### SIGN UP THE HASSLE-FREE WAY

Enroll in SurePay, our free automatic payment program. Your APS payment will always be on time and you'll save time. Plus you'll enjoy:

- **Convenience** Your bill is paid automatically each month, even while you're away.
- Security No more checks to write and mail, or leave in an unsecured mailbox.
- Control We'll send you a monthly statement or e-mail to confirm your payment and the exact date it will be deducted from your bank account.

### Things you need to know

#### Contacting APS

- . E-mail us at aps@aps.com
- Call us at: 602-371-7171 (Phoenix) or 800-253-9405 (Other areas) 24 hours a day
- Para servicio en español llame al: 602-371-6861 (Phoenix) o 1-800-252-9410 (Otras areas)
- Hearing impaired:
   Dial 711 AZ Relay Service
- By mail: APS, Station 3200, PO Box 53933, Phoenix AZ 85072-3933
- Blue Stake Before you dig, call:
  - 811 or 800-782-5348 from anywhere within Arizona
- Electrical emergencies other than power outages, call: 602-258-5483 (Phoenix) or 800-253-9408 (Other areas)

#### Important billing and collection information

Make checks payable to APS and mail to: APS, PO Box 2906, Phoenix AZ 85062-2906

Credit and Collections:

602-371-7607 (Phoenix) or 1-800-253-9409 (Other areas)

All bills for utility services are due and payable no later than 15 days from the date of the bill. Any payments not received within this time-frame shall be considered delinquent and are subject to a late payment charge of 1.5% per month.

If your power is shut off for non-payment, you must pay all the delinquent amounts and a deposit or additional deposit before power is restored.

When you provide a check as payment, you authorize us either to use information from your check to make a one-time electronic funds transfer from your account or to process the payment as a check transaction. When we process your check electronically you will not receive your check back from your financial institution and funds may be withdrawn from your account on the same day we receive your payment.

#### Utility regulations and rates (Not an APS payment site)

Electricity regulations and rates are approved by:
Arizona Corporation Commission,
1200 W Washington, Phoenix AZ 85007
602-542-4251 (Phoenix) or 1-800-222-7000 (Other areas).
www.cc.state.az.us

#### Page 2 of 7

Sign up for SurePay Automatic Payments!			
Frank Chernek	Phone ( )		
Optional SHARE Contribution to	be added to my Monthly Bill (\$1 to \$9) \$		
My signature authorizes APS to electronically debit my bank account on the billing due date to pay the total amount due each month. Use the enclosed check payment to set up automatic payments. To terminate SurePay, I will contact APS. (Intended for mailed-in payments only. No counter checks.)			
Signature:			

Mailing address or phone number change			
First name, middle name, last name			
Address (number, street name)			
City	State	Zip + 4	
Home phone	Business phone		
( )	( )		



# **Summary of charges by service address**

Service number	Service address	Total electricity used (kWh)	Billed demand (kW)	Other charges and credits (\$)	Total charges (\$)
2480S01284	7829 S Alicia Ave P#2, Yuma	3480	0.0	\$0.00	\$602.23
7390S01281	7829 S Alicia Ave P#1, Yuma Frank Chernek	1422	5.0	\$0.00	\$242.58
6886S70282	7839 S Alicia Ave Spc 2, Yuma Frank Chernek	2001	9.0	\$0.00	\$332.18
1216S20285	7839 S Alicia Ave Yuma Frank Chernek	5868	15.0	\$0.00	\$873.46
Total	I Idilk Offerfiek	12771	13.0	\$0.00	\$2,050.45



Your electricity bill September 14, 2012 Frank Chernek

Your account number 030784285

## New charges for 7829 S Alicia Ave P#2

Your service plan: Standard Rate Service number: 2480S01284

## **Charges for electricity services**

### Cost of electricity you used

Customer account charge	\$1.95
Delivery service charge	\$93.96
Environmental benefits surcharge	\$12.24
Federal environmental improvement surcharge	\$0.00
System benefits charge	\$10.34
Power supply adjustment*	-\$14.54
Metering*	\$2.79
Meter reading*	\$1.92
Billing*	\$2.17
Generation of electricity*	\$410.13
Federal transmission and ancillary services*	\$18.10
Federal transmission cost adjustment*	\$18.80
Cost of electricity you used	\$557.86

#### Taxes and fees

Regulatory assessment	\$1.31
State sales tax	\$36.91
County sales tax	\$6.15
City sales tax	\$0.00
Franchise fee	\$0.00
Cost of electricity with taxes and fees	\$602.23

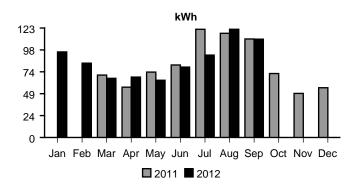
#### Total charges for electricity services \$602.23

Meter number: W41087 Meter reading cycle: 09

## Amount of electricity you used

Total electricity you used, in kWh	3480
Meter reading on Aug 14	62208
Meter reading on Sep 14	65688

### Average daily electricity use per month



			This month
	This month	Last month	last year
Billing days	31	29	30
Average outdoor temperature	92°	95°	95°
Your total use in kWh	3480	3586	3374
Your average daily cost	\$19.42	\$21.44	\$19.22

<sup>\*</sup> These services are currently provided by APS but may be provided by a competitive supplier.

## New charges for 7829 S Alicia Ave P#1

Your service plan: E-32 XS/S Service number: 7390S01281

**DBA: Frank Chernek** 

## **Charges for electricity services**

### Cost of electricity you used

Customer account charge	\$3.91
Delivery service charge	\$59.37
Demand charge - delivery	\$0.00
Environmental benefits surcharge	\$13.76
Federal environmental improvement surcharge	\$0.00
System benefits charge	\$4.22
Power supply adjustment*	-\$5.95
Metering*	\$12.49
Meter reading*	\$2.11
Billing*	\$2.33
Generation of electricity*	\$122.88
Federal transmission and ancillary services*	\$6.03
Federal transmission cost adjustment*	\$3.63
Cost of electricity you used	\$224.78

#### Taxes and fees

Regulatory assessment	\$0.45
State sales tax	\$14.87
County sales tax	\$2.48
City sales tax	\$0.00
Franchise fee	\$0.00
Cost of electricity with taxes and fees	\$242.58

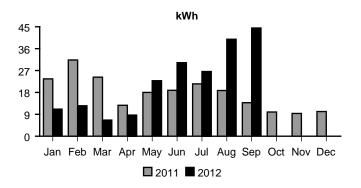
### Total charges for electricity services \$242.58

Meter number: W51009 Meter reading cycle: 09

## Amount of electricity you used

Meter reading on Sep 14	16657
Meter reading on Aug 14	15235
Total electricity you used, in kWh	1422
Demand meter reading	5.04
Your billed demand in kW	5.0

### Average daily electricity use per month



			This month
	This month	Last month	last year
Billing days	31	29	30
Average outdoor temperature	92°	95°	95°
Your total use in kWh	1422	1191	434
Your billed demand in kW	5.0	6.0	3.0
Your average daily cost	\$7.82	\$7.08	\$2.94

<sup>\*</sup> These services are currently provided by APS but may be provided by a competitive supplier.



Your electricity bill September 14, 2012 Frank Chernek

Your account number 030784285

## New charges for 7839 S Alicia Ave Spc 2

Your service plan: E-32 XS/S Service number: 6886S70282

**DBA: Frank Chernek** 

## **Charges for electricity services**

### Cost of electricity you used

Customer account charge	\$3.91
Delivery service charge	\$83.54
Demand charge - delivery	\$0.00
Environmental benefits surcharge	\$19.37
Federal environmental improvement surcharge	\$0.00
System benefits charge	\$5.94
Power supply adjustment*	-\$8.36
Metering*	\$12.49
Meter reading*	\$2.11
Billing*	\$2.33
Generation of electricity*	\$172.91
Federal transmission and ancillary services*	\$8.48
Federal transmission cost adjustment*	\$5.10
Cost of electricity you used	\$307.82

#### Taxes and fees

Regulatory assessment	\$0.61
State sales tax	\$20.36
County sales tax	\$3.39
City sales tax	\$0.00
Franchise fee	\$0.00
Cost of electricity with taxes and fees	\$332.18

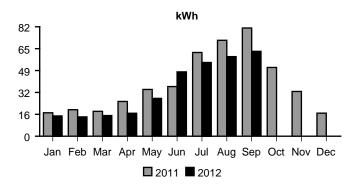
#### Total charges for electricity services \$332.18

Meter number: W51020 Meter reading cycle: 09

## Amount of electricity you used

Meter reading on Sep 14	28244
Meter reading on Aug 14	26243
Total electricity you used, in kWh	2001
Demand meter reading	9.08
Your billed demand in kW	9.0

### Average daily electricity use per month



			This month
	This month	Last month	last year
Billing days	31	29	30
Average outdoor temperature	92°	95°	95°
Your total use in kWh	2001	1756	2465
Your billed demand in kW	9.0	9.0	9.0
Your average daily cost	\$10.71	\$10.09	\$13.35

<sup>\*</sup> These services are currently provided by APS but may be provided by a competitive supplier.

## New charges for 7839 S Alicia Ave

Your service plan: E-32 XS/S Service number: 1216S20285

**DBA: Frank Chernek** 

## **Charges for electricity services**

### Cost of electricity you used

Customer account charge	\$3.91
Delivery service charge	\$220.12
Demand charge - delivery	\$0.00
Environmental benefits surcharge	\$56.79
Federal environmental improvement surcharge	\$0.00
System benefits charge	\$17.43
Power supply adjustment*	-\$24.51
Metering*	\$12.49
Meter reading*	\$2.11
Billing*	\$2.33
Generation of electricity*	\$478.89
Federal transmission and ancillary services*	\$24.88
Federal transmission cost adjustment*	\$14.96
Cost of electricity you used	\$809.40

#### Taxes and fees

Regulatory assessment	\$1.61
State sales tax	\$53.53
County sales tax	\$8.92
City sales tax	\$0.00
Franchise fee	\$0.00
Cost of electricity with taxes and fees	\$873.46

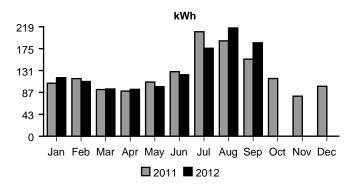
#### Total charges for electricity services \$873.46

Meter number: W51019 Meter reading cycle: 09

## Amount of electricity you used

Meter reading on Sep 14	96786
Meter reading on Aug 14	90918
Total electricity you used, in kWh	5868
Demand meter reading	14.59
Your billed demand in kW	15.0

### Average daily electricity use per month



			This month
	This month	Last month	last year
Billing days	31	29	30
Average outdoor temperature	92°	95°	95°
Your total use in kWh	5868	6361	4695
Your billed demand in kW	15.0	17.0	12.0
Your average daily cost	\$28.17	\$31.57	\$24.77

<sup>\*</sup> These services are currently provided by APS but may be provided by a competitive supplier.